





### **FEATURES**

- > Hermetically sealed contactor: ensures make/break switching up to 1200Vdc
- > Best option for: NEC 690.11 and 690.12 DC arc fault interrupting and rapid shutdown requirements
- > Small, lightweight and cost effective patented design
- Perfect choice for 600Vdc and 1000Vdc photovoltaic/battery systems

### ADVANCED SWITCHING SOLUTIONS

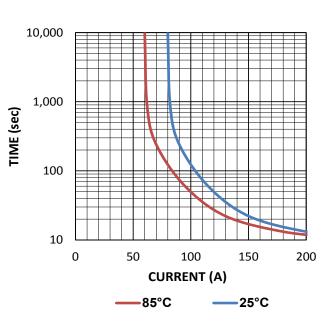


# MiniTACTOR<sup>™</sup> P195

### **PRODUCT SPECIFICATIONS**

Specifications	Units	Data
Contact Arrangement	Form X	SPST-NO
Dielectric at Sea Level	Vrms	4300
Contact Voltage, Operating Max	Vdc	1500
Continuous Current Carry, Max (6 AWG)	A	80
Electrical Life (Resistive Load) Make and Break, 60A @ 600Vdc	Cycles	6000
Mechanical Life	Cycles	1,000,000
Contact Voltage Drop, Max @ 50A	mV	100
Contact Resistance, Max @ 50A (after 30 sec)	mOhms	3.25
Operate Time, Max	ms	25
Release Time, Max	ms	8
Vibration, Sinusoidal (50-200Hz Peak)	G	5
Shock, Operating, 1/2 Sine, 11ms	G	20
Temperature, Operating Range <sup>1/</sup>	°C	-40° to +85°
Humidity, No Freezing or Condensing at Low Temperature	RH	5% to 85%
Weight	grams	135

#### **CURRENT CARRY RATINGS**



### COIL RATINGS @ 25°C <sup>2/</sup>

Coil P/N Designation	В	С	F
Coil Voltage, Nominal	12 Vdc	24 Vdc	48 Vdc
Coil Voltage, Max	16 Vdc	32 Vdc	64 Vdc
Pick-up Voltage, Max	8 Vdc	19 Vdc	35 Vdc
Drop Out Voltage, Max	5 Vdc	9 Vdc	18 Vdc
Drop Out Voltage, Min	0.20 Vdc	0.40 Vdc	0.80 Vdc
Coil Resistance, +/-10%	70 Ohms	280 Ohms	1092 Ohms
Coil Current at Nominal Voltage	0.170 A	0.085 A	0.045 A
Recommended External Coil	SMAJ40CA	SMAJ40CA	SMAJ100CA
Suppression (not included)	or P6KE47CA-E3/54	or P6KE47CA-E3/54	or P6KE120CA

# ADVANCED SWITCHING SOLUTIONS

# MiniTACTOR<sup>™</sup> P195



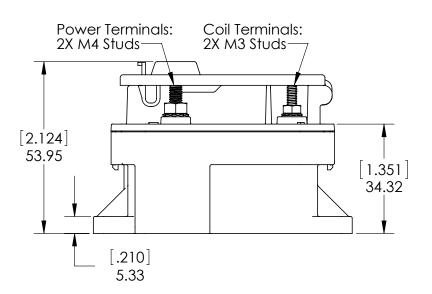
### **DIMENSIONS**

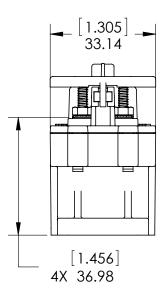
Mounting M4 or 8-32 Screws Torque 1.3-1.7Nm [12-15in-lb]

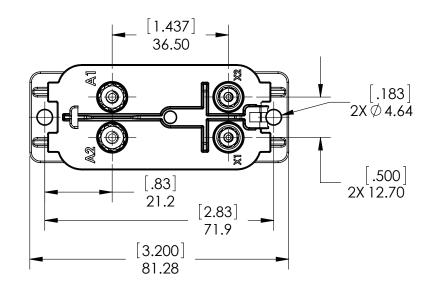
**Case Material** Thermoplastic Polyester Resin

Power Connection M4 Studs Torque 1.3-1.7 Nm [12-15 in-lb] max

Coil Termination M3 Studs Torque 0.5Nm [5in-lb] max







GIGAVAC® - 6382 Rose Lane, Carpinteria, CA 93013 - ph +(805) 684-8401 - fax +(805) 684-8402 info@gigavac.com - www.gigavac.com - ©Copyright 2019 GIGAVAC, LLC.

#### PART NUMBER SYSTEM

P195	В	D	Α
Coil Voltage	<b>B</b> =12 Vdc		
	<b>C</b> =24 Vdc		
	<b>F</b> =48 Vdc		
Coil Terminals		D=Studs, M3	
Power Terminals			A=Studs, M4

#### **APPLICATION NOTES**

Electrical life rating is based on resistive load with 27µH maximum inductance in circuit. Because your application may be different, we suggest you test the contactor in your circuit to verify life is as required.

Contactor is bi-directional and therefore can carry, make, and break current in both directions.

Contactor preferred mounting orientation is horizontal. For applications that require other mounting orientations please consult Gigavac.

#### Notes & Definitions:

**1**/ Temperature range refers to ambient conditions. Terminal temperature can exceed listed values.

**2**/ Contactor is operated by a coil that changes resistance with temperature. Since pick-up current, coil current and coil power are specified at nominal voltage, they will be lower than indicated at temperatures above 25°C and higher than indicated at temperatures below 25°C. Similarly, pick-up and drop-out voltages will be higher than indicated at temperatures above 25°C and lower than indicated at temperatures below 25°C.